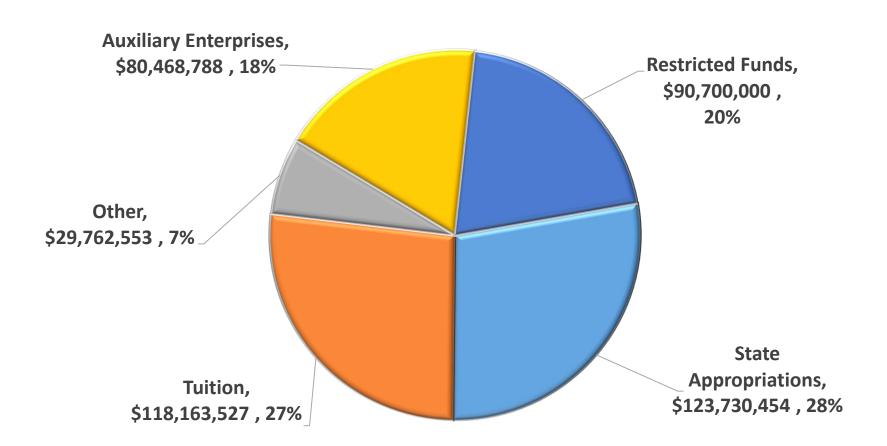


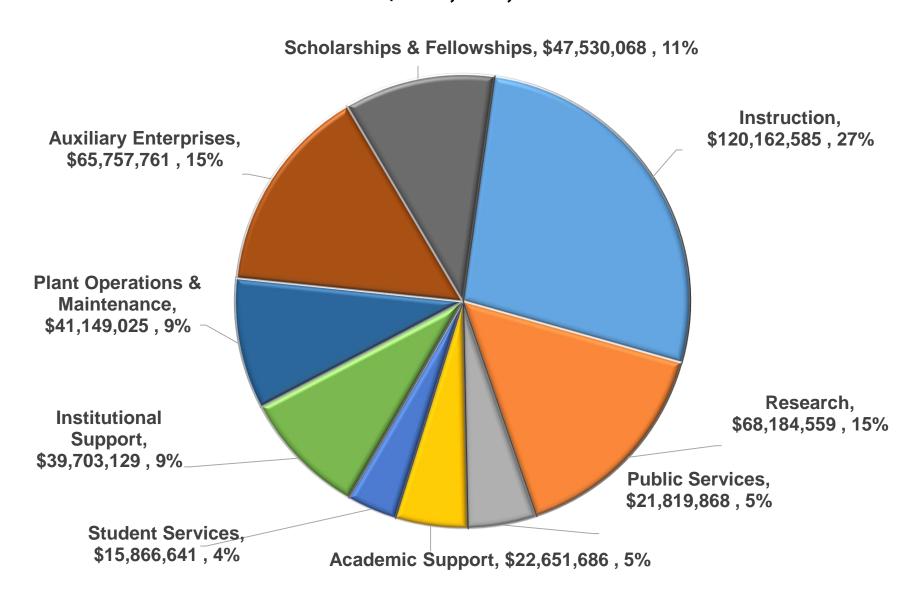
## UMBC FY2018 BUDGET

Supporting
Our Strategic Plan

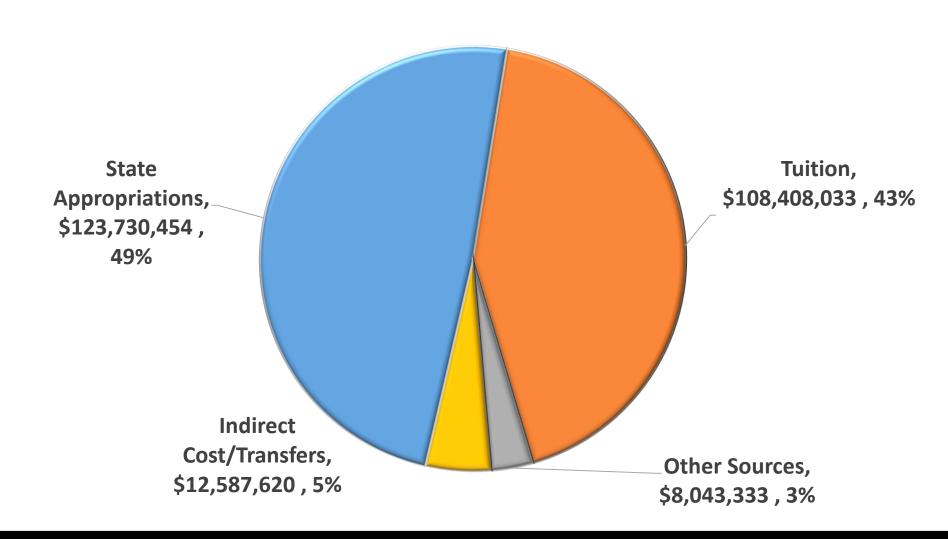
### TOTAL REVENUES BY SOURCE FY 2018 \$ 442,825,322



### TOTAL EXPENDITURES BY PROGRAM FY 2018 \$442,825,322

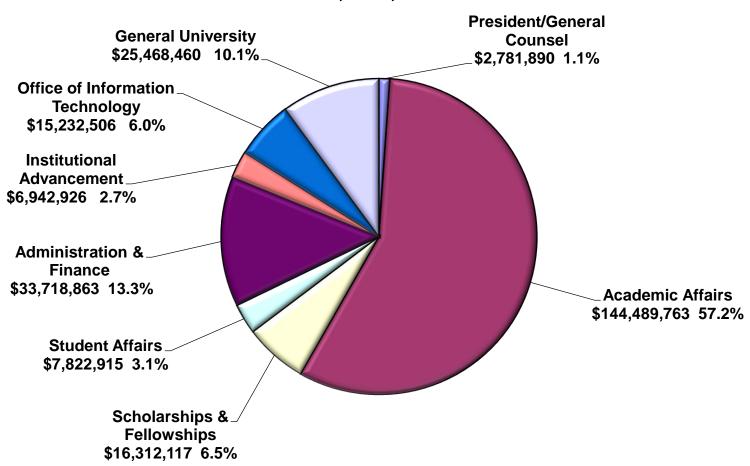


# FY 2018 STATE SUPPORTED EDUCATIONAL & GENERAL REVENUES \$252,769,440



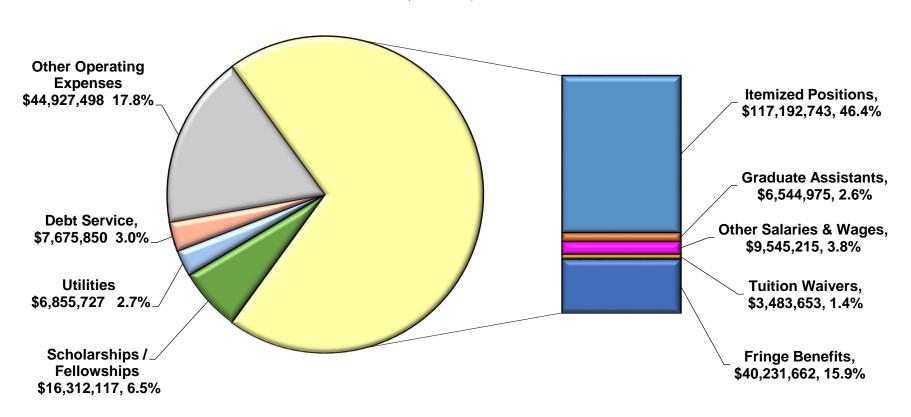
## FY2018 STATE SUPPORTED EDUCATIONAL & GENERAL WITH FRINGES DISTRIBUTED

\$252,769,440



## FY2018 STATE SUPPORTED EDUCATIONAL & GENERAL EXPENDITURES

\$252,769,440



# Revenue Change Highlights FY2018 State Supported Budget

(\$ in thousands)

\$2,313
\$3,500
(\$414)

(\$1,270)

#### **Tuition Revenue**

Mid-year budget reduction

<ul> <li>Tuition increase – rate change</li> </ul>	\$2,914
Enrollment Under-attainment	(\$2,500)

#### **Other Revenue**

Mandatory fees	\$82
•	<u>'</u>
• Interest Income	\$500
Auxiliary Overhead	\$50
<ul> <li>Miscellaneous</li> </ul>	\$174

#### NET ADDITIONAL REVENUE \$5,349

# **FY2018 Summary of Budget Allocations Mandatory Costs and Strategic Priorities**

(\$ in thousands)

Total Budget Allocations	\$5,349
• Foundations – Resources	<u>\$400</u>
<ul> <li>Research, Scholarship and Creative Achievement</li> </ul>	\$981
<ul> <li>Innovative Curriculum and Pedagogy</li> </ul>	\$549
<ul> <li>Student Experience</li> </ul>	\$1,042
<ul> <li>Mandatory Cost Increases</li> </ul>	\$2,377

### **Mandatory Cost Increases**

(\$ in thousands)

<ul> <li>Wage increases (minimum wage, USM biennial</li> </ul>	
market increase)	\$261
<ul> <li>Additional State adjustments</li> </ul>	\$176
Financial Aid	\$666
<ul> <li>Facility renewal</li> </ul>	\$783
• Campus operations (utilities, housekeeping, etc.	\$200
Debt service	\$291

\$2,377

**Total Budget Allocations** 

# **Supporting Our Strategic Plan FY2018 Working Budget - \$2,972**

(\$ in thousands)

